

Specifications

MODELS	GS™-4047	
MEASUREMENTS	Metric	US
Working height maximum*	13.93 m	45 ft 1.5 in
A Platform height maximum	11.93 m	39 ft 1.5 in
B Platform height - stowed	1.34 m	4 ft 5 in
🕒 Platform length - outside	2.26 m	7 ft 5 in
extended	3.18 m	10 ft 5 in
Slide-out platform extension deck	91 cm	3 ft
Platform width - outside	1.15 m	3 ft 9.3 in
Guardrail height	1.10 m	3 ft 7 in
Toeboard height	15 cm	6 in
🔁 Height - stowed: folding guardrails	2.54 m	8 ft 4 in
rails lowered	1.88 m	6 ft 2 in
Caracteristics Length - stowed	2.44 m	8 ft
- extended	3.36 m	11 ft
G Width	1.19 m	3 ft 11 in
₩heelbase	1.85 m	6 ft 1 in
OG Ground clearance - centre	10 cm	4 in
🕕 - with pothole guards deployed	1.9 cm	0.75 in

3/-	3/-
350 kg	770 lbs
Full height	
3.1 km/h	1.9 mph
0.8 km/h	0.5 mph
25%	25%
zero	zero
2.3 m	91 in
70/40 sec	70/40 sec
proportional	proportional
dual front wheel	dual front wheel
dual rear wheel	dual rear wheel
38 x 13 x 28 cm	15 x 5 x 11 in
	350 kg Full 3.1 km/h 0.8 km/h 25% zero 2.3 m 70/40 sec proportional dual front wheel dual rear wheel

Power source	24 V DC, 300 Ah (four 12 V, 150 Ah batteries in parallel serie	
Hydraulic system capacity	36 L	7.91 gal
SOUND & VIBRATION LEVELS		
Sound pressure level (ground workstation)	< 70 dBA	< 70 dBA
Sound pressure level (platform workstation)	< 70 dBA	< 70 dBA
Vibration	<2.5 m/s ²	<8 ft 2 in/s ²
WEIGHT***		
CE base machine	3,221 kg	7,100 lbs

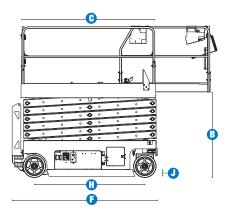
STANDARDS COMPLIANCE

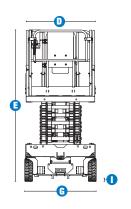
CE EN280, PB-10-611-03

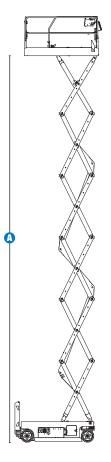
- * The metric equivalent of working height adds 2 m to platform height. U.S. adds 6 ft to platform height.

 *** Gradeability applies to driving on slopes. See Operator's Manual for details regarding slope ratings.

 **** Weight will vary depending on options and/or country standards.









Features

STANDARD FEATURES

MEASUREMENTS

GS™-4047

- 13.93 m (45 ft 1.5 in) working height
- Up to 350 kg (770 lb) lift capacity

PRODUCTIVITY

- 2.26 x 1.15 m (7 ft 5 in x 3 ft 9.3 in) steel platform
- 91 cm (3 ft 9.3 in) extension deck
- Folding guardrails
- Dual front wheel drive
- Universal 20 amp smart charger
- Rear recessed charger receptacle
- Proportional lift and drive
- Platform control with battery charge indicator and diagnostic display
- · Onboard diagnostic system
- AC power to platform
- Full height swing gate
- Lanyard attachment points
- Manual platform lowering valve
- Emergency stop at both platform and ground controls
- Rear wheel multiple disc brakes
- Front wheel hydraulic dynamic braking
- Manual brake release
- Drive speed interlock
- Swing-out component tray
- Solid non-marking tyres
- Pothole guards
- Tilt level sensor with audible alarm
- Descent alarm
- Electronic horn
- Hour meter
- Certified load sensor

POWER

 24 V DC, 300 Ah (four 12 V 150 Ah batteries in parallel series)



OPTIONS & ACCESSORIES

PRODUCTIVITY

- Air line to platform
- Power to platform (plug, socket and ground fault interrupt earth leakage on request)
- Dual flashing beacons
- Motion alarm
- Automotive-style horn

Enquiries from Europe:

Tel: +31 165 519 361 Fax: +31 165 511 148

Email: AWP-InfoEurope@terex.com

Offices:

France

Tel: +33 (0)2 37 26 09 99 Fax: +33 (0)2 37 26 09 98

Germany

Tel: +49 (0)4221 491 810 Fax: +49 (0)4221 491 820

Spain

Tel: +34 93 572 50 90 Fax: +34 93 572 50 91

Scandinavia

Tel: +46 31 57 51 00 Fax: +46 31 57 51 04

The Netherlands

Tel: +31 165 519 361 Fax: +31 165 511 148

UK

The Maltings
Wharf Road
Grantham NG31 6BH

Tel: +44 (0)1476 584333 Fax: +44 (0)1476 584334

Middle East

Tel: +971 4 399 0381 Fax: +971 4 399 0382

Email: AWP.Infome@terex.com

Russia & CIS countries

Tel: +7 495 660 32 30 Fax: +7 495 660 32 29 Email: info@terexrus.ru

Corporate Headquarters:

United States

18340 NE 76th Street P.O. Box 97030 Redmond, WA USA 98073-9730

Tel: +1 425 881-1800 Fax: +1 425 883-3475

Distributed By:

Effective date: February, 2012. Product specifications and prices are subject to change without notice or obligation. The photographs and/or drawings in this document are for illustrative purposes only. Refer to the appropriate Operator's Manual for instructions on the proper use of this equipment. Failure to follow the appropriate Operator's Manual when using our equipment or to otherwise act irresponsibly may result in serious injury or death. The only warranty applicable to our equipment is the standard written warranty applicable to the particular product and sale and we make no other warranty, expressed or implied. Products and services listed may be trademarks, service marks or trade-names of Terex Corporation and/or their subsidiaries in the U.S.A. and many other countries. Genie is a Registered Trademark of Terex South Dakota, Inc. © 2011 Terex Corporation.

02/12 Part No. B127186UK

www.genielift.co.uk

www.genielift.me